

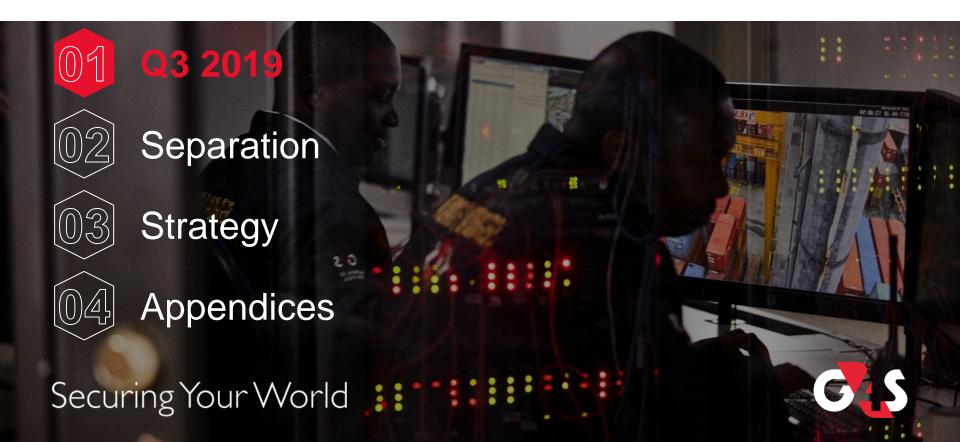
LEGAL DISCLAIMER

Certain statements in this document are forward-looking statements. These forward-looking statements speak only as at the date of this document. These statements concern, or may affect, future matters and include matters that are not facts. Such statements are based on current expectations and beliefs and, by their nature, are subject to a number of known and unknown risks and uncertainties that could cause actual results and outcomes to differ materially from any expected future results or performance expressed or implied by the forward-looking statements. You are cautioned not to place undue reliance on these forwardlooking statements. The information and opinions expressed in this document are subject to change without notice and neither the Company nor any other person assumes any responsibility or obligation to update publicly or review any of the forward-looking statements contained within this document, regardless of whether those statements are affected as a result of new information, future events or otherwise. This presentation also contains non-GAAP measures as defined in the annual report/interim results which can be found on the Company's website.





AGENDA



Q3 2019 HIGHLIGHTS

- Organic growth +4.3%
 - Secure Solutions + 4.3% o/w Security + 4.9%
 - Americas +9.9%; Africa +5.9%; Asia +5.3%, EME -1.8%
 - Additional mobilisation costs to support growth
 - Cash Solutions + 4.1%, RCS NA +21%; rest +1.8%
 - Substantial progress with small box solution
- Outlook: growth momentum into Q4/2020



OUTLOOK

REVENUE, MARGIN AND CASH FLOW



Revenue

- + Sales momentum and substantial pipeline
- Highly competitive industry
- + Differentiated offering: technology enabled solutions



Margin

- Sales mix
- Productivity and restructuring in/direct costs
- +/- Mobilisation (growth)
- +/- Wage/ price



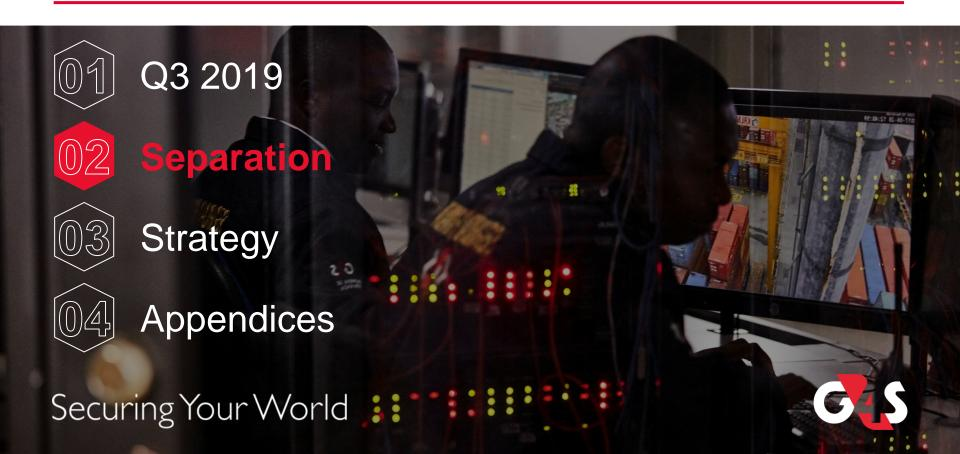
Cash Flow

- OCF conversion >100% FY 2019
- Net debt/ EBITDA c. 2.7x (policy ≤2.5x)

POSITIVE OUTLOOK

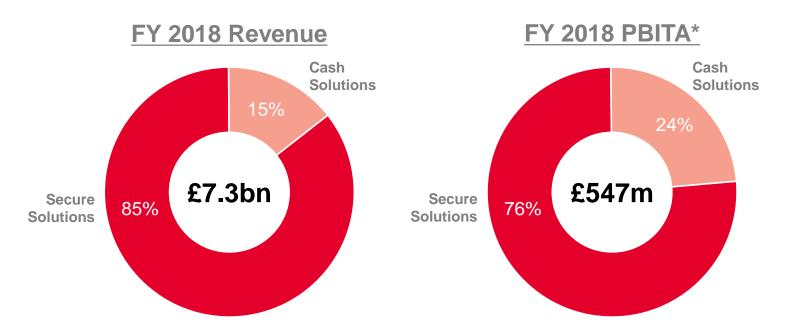


AGENDA



G4S GROUP

SECURE SOLUTIONS AND CASH SOLUTIONS



* Pre allocation of corporate costs.



SEPARATION

REVIEW AND IMPLEMENTATION

- Extensive, thorough process: legal, commercial, operations, accounting, finance, tax, pensions etc.
- Review completed and Board approved separation on 8 August
- Implementing separation
 - Finalise separation blueprint: legal, ops, transitional support services
 - Preparing listing documentation incl. circular and prospectus for each business
 - Chair and board; executive selection
 - Capital markets day March/April 2020
 - Court Process and Approval Q2 2020
 - EGM and Admissions Q2 2020



SEPARATION

CREATION OF TWO STRONG PURE PLAY BUSINESSES

- Create two market leading, pure play companies in Security and Cash management
- Manage for value and/ or exit non-core businesses
- Separation and related corporate actions will enable each company to benefit from:
 - Strategic focus: core services and markets
 - Execution: commercial and operational focus
 - Simplified operating model agility and efficiency
 - Financial strength and flexibility: performance and portfolio actions
 - Investment in Technology, Innovation, Sales and Operations



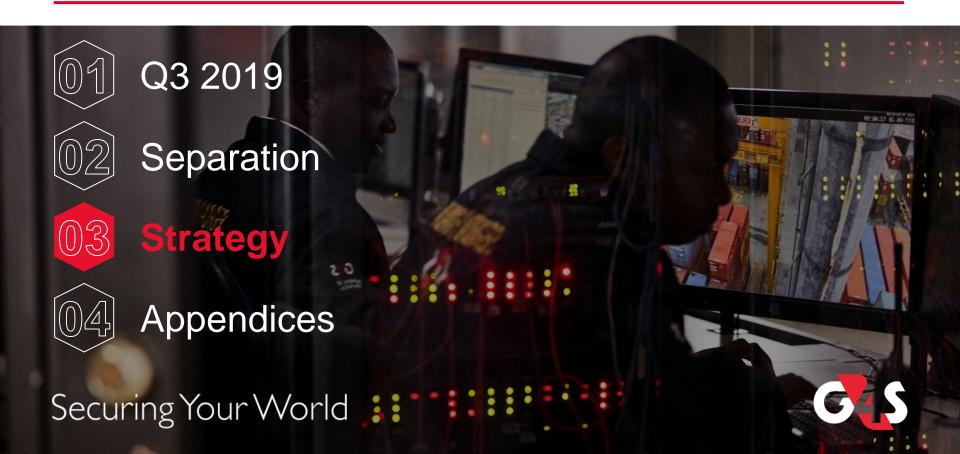
G4S CASH SOLUTIONS

UNSOLICITED EXPRESSIONS OF INTERESTS

- Expressions of interests received for all or parts of Cash Solutions
- Financial, tax and legal advisors appointed to assist
- Formal process established
- Active engagement with interested parties
- Credible proposals will continue to be evaluated by the Board
- No assurance that this process will lead to a transaction
- Continue to drive implementation of Cash separation



AGENDA





G4S SECURE SOLUTIONS

GLOBAL LEADER IN SECURITY

Global business

Trusted security partner

530,000 employees

Revenue FY18: £6.2bn

PBITA FY18: £417m*

Integrated security solutions

 46% technology enabled security solutions; +14.8% HoH growth







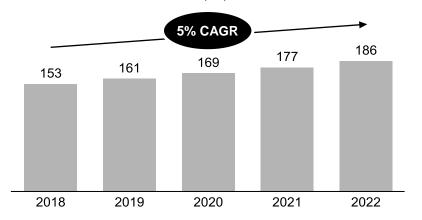
^{*} Pre allocation of corporate costs.

GLOBAL SECURITY MARKET

STRONG FUNDAMENTALS

Structural growth market

Global Secure Solutions Market (\$B)



Key growth drivers



Global economic growth



Increase in wealth driven by urbanisation and wealth concentration



Heightened concern for safety

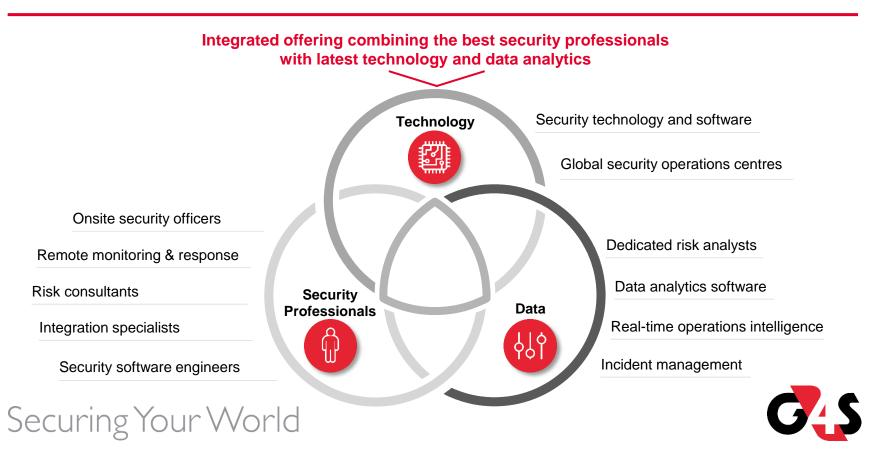
Note: Excluding China and Residential Source: Freedonia; company annual reports





G4S SECURE SOLUTIONS

TECHNOLOGY CAPABILITIES



G4S SECURE SOLUTIONS

CLEAR STRATEGY ALIGNED WITH MARKET DYNAMICS

Focus on high value services and markets

Market led investment in resources

Grow capabilities to offer breadth of integrated security

Grow security consulting business and integration capacity

Focus on system integration, data analytics & differentiated security software

Drive global innovation and local deployment

Grow sales to global customers in their key markets

Leverage expertise, products and reputation

Securing Your World





G4S CASH SOLUTIONS

GLOBAL REACH AND CAPABILITIES

Revenue FY18: £1.1bn

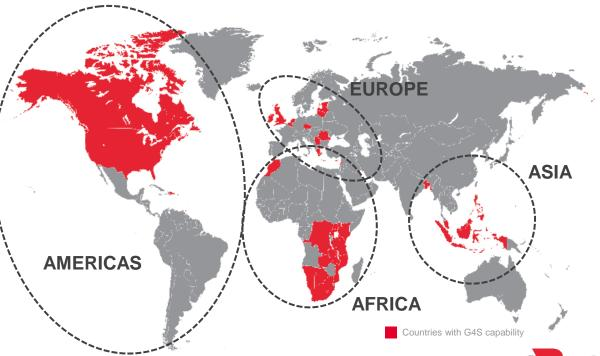
PBITA FY18: £130m*

■ 32,000 employees

#1/2 in 41 countries

Rapidly growing cash technology

 Over 32,000 cash technology locations



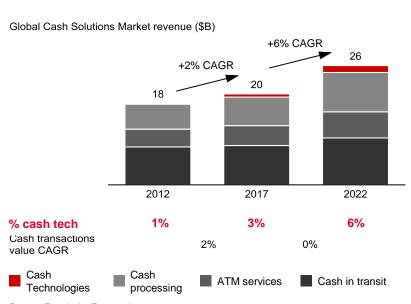


^{*} Pre allocation of corporate costs.

KEY MARKET TRENDS

GROWING CROSSOVER TO CASH TECHNOLOGIES

Growth outlook by segment



Source: Freedonia, Euromonitor

Growth opportunities



Growing crossover to cash technologies as retailers and banks look for automated and integrated solutions to achieve cost optimisation



Significant potential for cash processing outsourcing, both in developed and emerging markets



Volume consolidation of CIT and cash processing market in developed markets; continued outsourcing in emerging markets as banking and retail landscape expands





G4S CASH SOLUTIONS

UNIQUELY POSITIONED TO CAPTURE GROWTH

Conventional Cash Management



Cash Technologies



Cash in transit

ATM services

Cash processing

Bank branch outsourcing

International secure logistics

Proprietary software, recyclers

G4S Cash Manager, Cash360, Deposita **Payments** G4S Pay



- Broad global reach and #1 / #2 position in 41 countries
- Uniquely positioned to capture growth in emerging markets
- Strongly positioned to consolidate volumes in developed markets

- Compelling proposition with a range of market-leading solutions for retailers (and extending to banks)
- Clear replicable model for new markets
- Rapid growth, low penetration



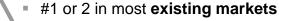


G4S CONVENTIONAL CASH MANAGEMENT

STRONG POSITIONS IN KEY MARKETS



Consolidate position to maintain volumes



#1 or 2 in most existing markets
 Laser focus on customer service excellence and volume consolidation



Laser focus on cost optimisation to maintain competitiveness

- Investments in core CIT technologies (e.g. dynamic route planning/ smart armouring) and cash centre automation to drive costs down
- Management of overheads at local and global level



Leading the next wave of bank outsourcing

- Strongly positioned to capture cash centre outsourcing in key markets
- Leading next wave of outsourcing (e.g. bank branch automation) in key





G4S CASH TECHNOLOGY

COMPELLING PROPOSITION FOR CUSTOMERS

Market Opportunities



Labour intensive cash counting and handling process



Frequent collections of cash and change deliveries



Cash trapped in the business on site and in transit





Outlets or branches vulnerable to fraud and shrinkage

G4S Technology Solution



Count and sort cash automatically to reduce labour

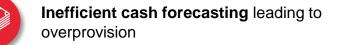


Recycle cash in the outlet / branch and reduce number of collections required



Credit at bank for cash (same day)

eliminate 'idle cash'







Eliminate human touchpoints to improve security

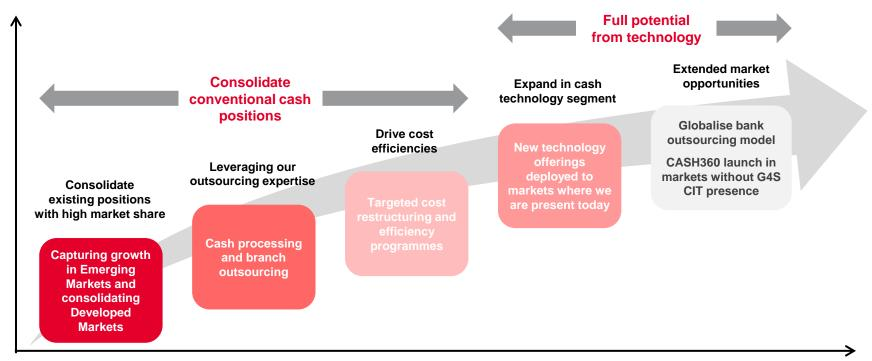
G4S data analytics and predictive algorithms to





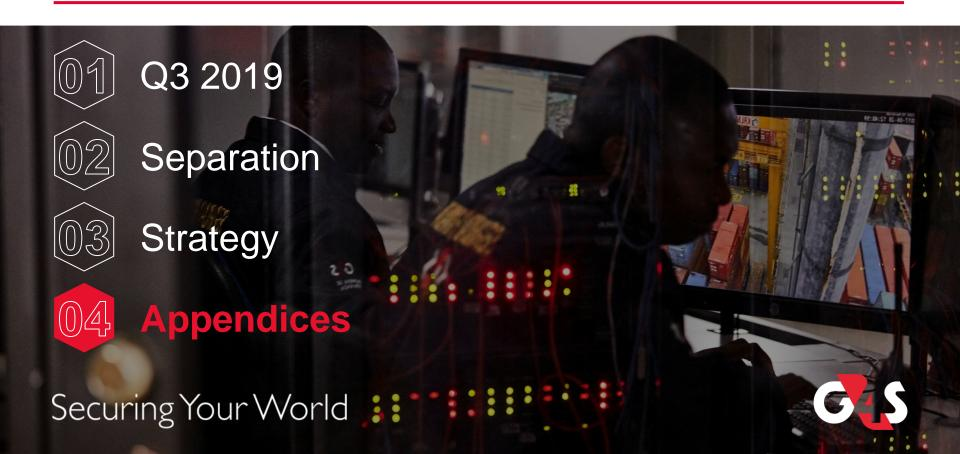
G4S CASH SOLUTIONS

CLEAR GROWTH STRATEGY





AGENDA



GROUP HIGHLIGHTS

UNDERLYING RESULTS: HALF YEAR 2019

Revenue	£3.7bn	+4.7%	Secure Solutions +4.9% Cash Solutions +3.9%. Excl. bullion contract: +5.5%. RCS +33%
PBITA	£234m	+1.7%	+5.4% excl. bullion contract Secure Solutions margin 6.3%. Mix and productivity (+10bp) Cash Solutions margin 11.2%
OCF Conversion	88%		OCF conversion weighted to H2
EPS	7.7p/sh	+1.7%	Interest ↓, non-controlling interest ↑, effective tax rate ↑
DPS	3.59p/sh		2018 H1: 3.59p/sh



SECURE SOLUTIONS

2019: 1H RESULTS



In £m, underlying results at constant FX	Revenue		PBITA		Margin
	H1 2019	Change %	H1 2019	Change %	H1 2019
Africa	211	8.8	17	6.3	8.1%
Americas	1,309	8.9	61	3.4	4.7%
Asia	453	3.0	31	6.9	6.8%
Europe & Middle East	1,239	1.0	92	5.7	7.4%
Total	3,212	4.9	201	5.2	6.3%

- Sales momentum and healthy pipeline
- Continued growth in technology enabled security solutions
- Commercial discipline and cost management



GLOBAL CASH SOLUTIONS

2019: 1H RESULTS



Reve	enue	РВ	Margin	
H1 2019	Change %	H1 2019	Change %	H1 2019
535	3.9	60	(10.4)	11.2%

In £m, underlying results performance at constant FX

- Revenue ex bullion contract +5.5%, RCS +33%
- PBITA ex bullion: +1.7%
- Substantial pipeline: retail and banking
- Expanding technology into banks and SME retail
- Restructuring benefits H2 2019/2020

FINANCIAL FRAMEWORK

EXTENDED MATURITY PROFILE AND REFINANCING BENEFITS CAPTURED

- Completed refinancing has captured c. £20m annualised interest cost savings (expect FY2019 interest cost of c. £120m (2018: £137m))
- Strong liquidity; unutilised committed bank facilities of £430m, net cash of £600m and a £300m bridge facility signed in July
- New 7 year US\$162m USPP and 10 year US\$188m USPP issued in May 2019. Repaid US\$145m USPP matured in March 2019 and £350m public bond matured in May 2019
- Net debt/EBITDA 2.85x; FY 2019: c. 2.7x; Policy: ≤2.5x

